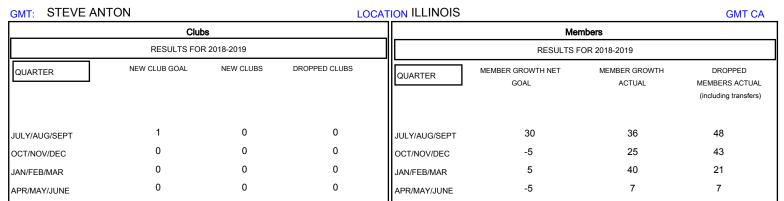
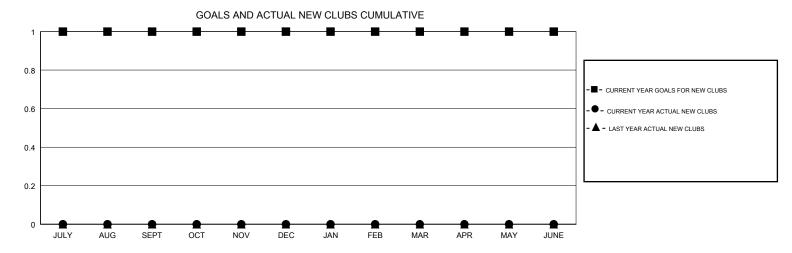


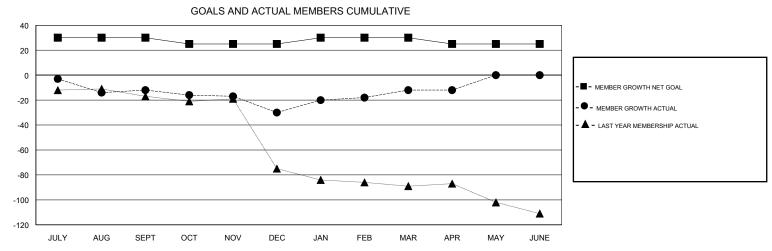
MONTHLY MEMBERSHIP PROGRESS REPORT

District 1 M

Results as of: 04/30/2019







DROPPED CLUBS: 0 DROPPED MEMBERS		42 CLUBS OF 60 ADDED 1 OR MORE NEW MEMBERS	GENDER DISTRIBUTION MALE 1,284 (80.96%) FEMALE 302 (19.04%) Women Percentage Fiscal Year Goal: 10%	
DECEASED	30	CLICK HERE FOR CUMULATIVE MEMBERSHIP DATA	TOTAL FAMILY UNIT MEMBERS	189
CLUB CANCELLED OTHER	0 89		FAMILY MEMBERS PAYING HALF DUES	96
TOTAL	119		3020	